# Tulip





### Tulip

Yin & Yang, Bloom & Blossom

#### About Tulip

- Yin & Yang: 2 complementary designs
- Flower power: brightens up your room
- Eye for detail: elegant and blanced
- Accessible technology and installation







### Market segments

- High-end residential
- Hospitality

## Design




#### Colours





Product types





### Product types: surface mounted





Power feed surface

Power feed recessed



### Product types: track 230V









### Product types: Kompas & Hoolahoop










#### Design features



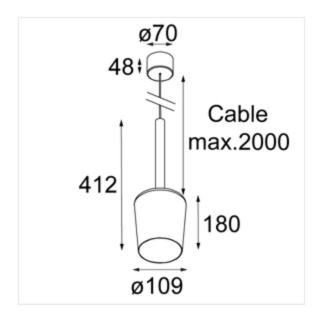


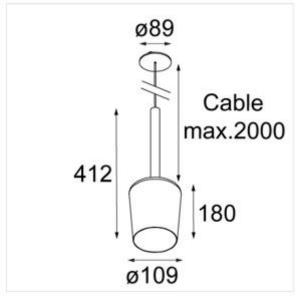


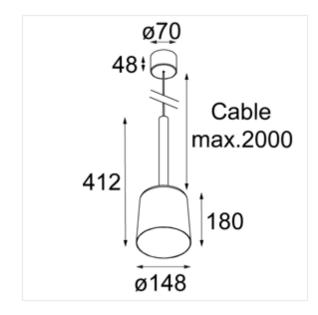


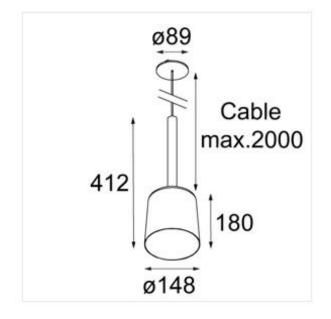
## Specifications











Friends of





#### **DESIGN**

2 DESIGNS: BLOOM AND BLOSSOM

**4 COLOUR COMBINATIONS** 

ROUNDED EDGES SIMILAR FOR BLOOM AND BLOSSOM



#### **APPLICATION**

HIGH-END RESIDENTIAL HOSPITALITY

CREATE YOUR OWN BOUQUET



#### **TECHNOLOGY**

ACCESSIBLE E27 SOCKET

POSSIBILITY TO CONNECT WITH HUE-LAMP

EASY INSTALLATION POWER FEED SURFACE OR RECESSED



## Inspiration















